

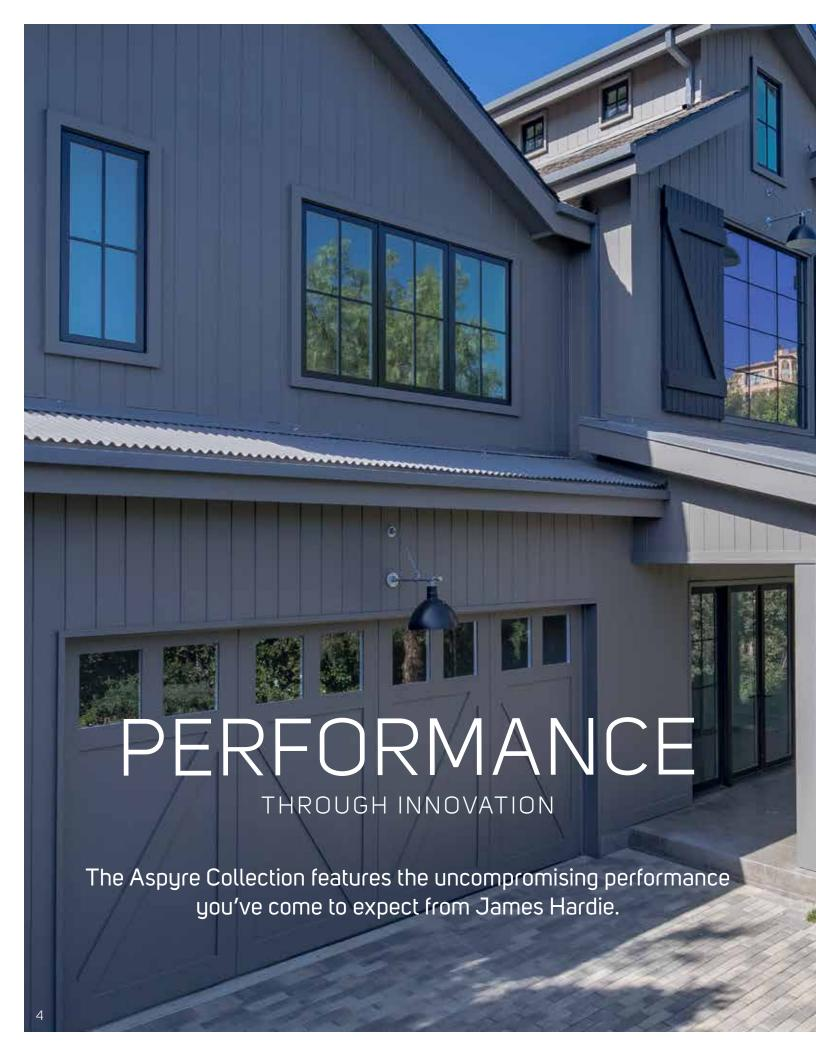
 $\underset{\text{Siding } \mid \text{ Trim.}}{\textit{artisan}} + \underset{\text{Panel System.}}{\textit{REVEAL}}$

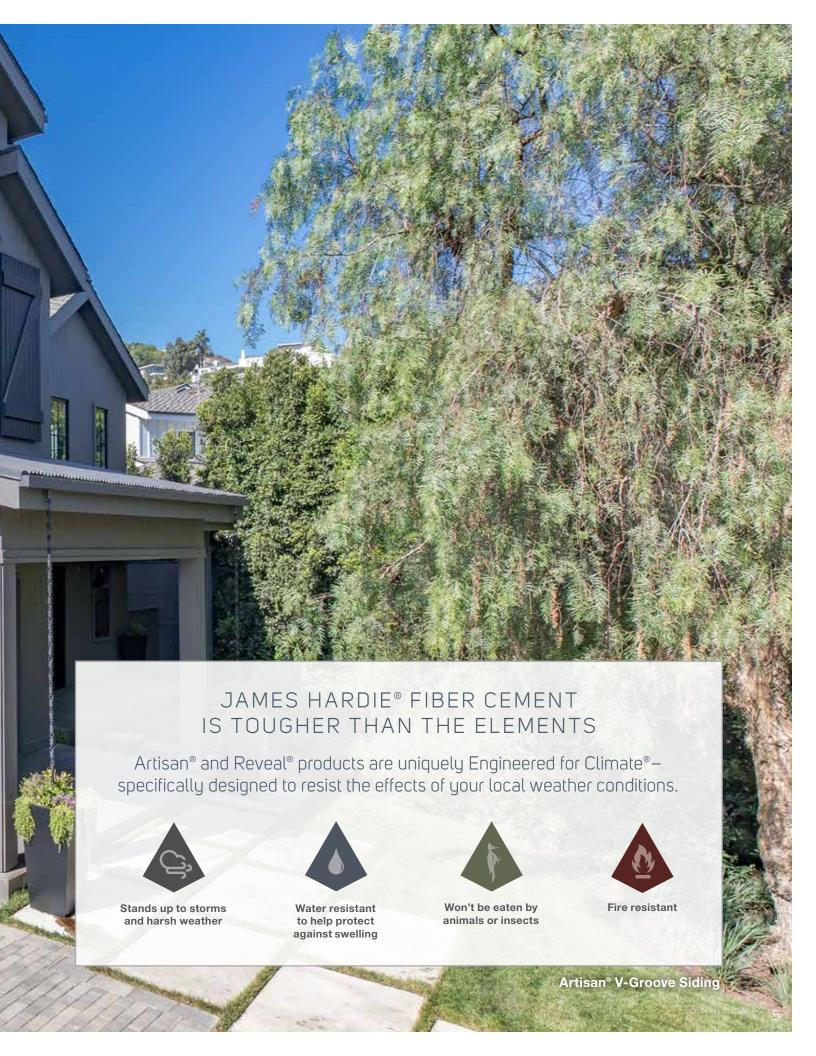
Craft one-of-a-kind homes by integrating contrasting elements using the Aspyre Collection by James Hardie™. Ever-changing shadow lines cast by Artisan® siding add warmth to the fixed geometry of smooth Reveal® Panels.

Contents

Introduction	2-3
Performance	4-5
Artisan® Siding and Trim	6-15

Reveal® Panel System







RETHINK THE CLASSICS

Thick Artisan® siding

casts gorgeous shadow lines, recreating milled cedar profiles with lower maintenance.


Tongue and Groove System

helps enable faster, cleaner installation. Orient vertically, horizontally or use as soffit.


Mitered corners

add sophistication to your design and can be crafted on-site with any Artisan® profile.











ARTISAN® V-GROOVE SIDING

- Deep v-shaped channels
- Great for vertical, horizontal and soffit applications

WIDTH 8.25 in (7.0 in Exposure)

THICKNESS 5/8 in TEXTURE Smooth

FINISH Primed PROFILE
WIDTH x DEPTH
0.5 in x 0.263 in

ARTISAN® BEVEL CHANNEL

- Chiseled lines emphasize its deep channels
- Adds an upscale accent to every home


WIDTH 10.25 in (9.0 in Exposure)

SIDING

THICKNESS 5/8 in

TEXTURE Smooth FINISH Primed PROFILE
WIDTH x DEPTH
1.68 in x 0.263 in







ARTISAN® SHIPLAP SIDING

- Brings charm to any home
- Design flexibility from modern to rustic

WIDTH 10.25 in (9.0 in Exposure)

THICKNESS 5/8 in

TEXTURE Smooth

FINISH Primed PROFILE
WIDTH x DEPTH
0.15 in x 0.263 in

ARTISAN® SQUARE CHANNEL SIDING

- Defined right-angle cuts
- Uniquely wide channel exposure


WIDTH 10.25 in (9.0 in Exposure)

THICKNESS 5/8 in

TEXTURE Smooth

FINISH Primed PROFILE
WIDTH x DEPTH
1.0 in x 0.263 in







ARTISAN® LAP SIDING

- Casts deep shadow lines
- Luxury look with long-lasting performance

WIDTH
5.25 in (4.0 in Exposure)
7.25 in (6.0 in Exposure)
8.25 in (7.0 in Exposure)

THICKNESS 5/8 in

TEXTURE Smooth and Woodgrain

FINISH Primed

ARTISAN® BEADED LAP SIDING

- Tailored touch replicates traditional coastal style
- Creates a strong horizontal definition

WIDTH 8.25 in (7.0 in Exposure)

THICKNESS 5/8 in

TEXTURE Smooth

FINISH Primed



ARTISAN®

TRIM

- Perfect partner for Artisan® profiles
- Thick boards for distinctly deep shadow lines

WIDTH
3.5 in
and 5.5 in

THICKNESS

UEIGHT
4.55 lbs/sq ft

LENGTH
FINISH
Primed





SOPHISTICATED STYLING





Artisan V-Groove



Artisan Bevel Channel



Artisan Square Channel


LAP SIDING



Artisan Lap



Artisan Beaded Lap



SHAPE WHAT'S NEXT

The Reveal® Panel System

expands modern design options with smooth, thick panels plus multiple trim and fastener products.



REVEAL® RECESS TRIM

- Provides clean, sharp shadow lines for a simple aesthetic
- Gives a sense of lightness to modern architecture





Reveal™ Countersunk Fasteners*Compatible with primed panels

REVEAL® SURROUND TRIM

- Boldly frames the smooth, flat Reveal Panel
- Accentuates the modern industrial look



Reveal Surround Trim

Available primed in clear anodized finish or with ColorPlus® Technology finishes**



Reveal™ Exposed Fasteners*

Stainless steel
Available in ColorPlus® Technology finishes**

^{*}Can be used with either Reveal Recess Trim or Reveal Surround Trim.

^{**}Talk to your local rep about ColorPlus Technology availability in your market.

CREATIVITY IS IN THE DETAILS



Reveal Recess Trim



Reveal Exposed Fasteners



Reveal Surround Trim




Reveal Countersunk Fasteners



Reveal Surround Trim

Customizable system allows you to mix and match compatible components.





Reveal® Panel



Thickness 7/16 in Width 47.5 in Length 95.5 in

Available with ColorPlus® Technology finishes*

Reveal Fastening Products



Countersunk Filler

Filler usage rate for countersunk fastening application, 1 box of filler per 1 pallet (40 sheets) of Reveal Panels



Countersinking Bit

Usage rate for countersunk fastening application, 1 unit per 1 pallet (40 sheets) of Reveal Panels



Countersunk Fasteners for Wood

1 5/8 in length x 0.39 in HD, 316 SS, Bugle Head Square Drive



Countersunk Fasteners for Steel

1 5/8 in length x 0.39 in HD, 410 SS, Bugle Head #2 Square Drive



Exposed Fasteners for Wood

1.5 in length x 0.189 in x 0.472 in HD, 10-12 SS, T20W Torx Pan Head



Exposed Fasteners for Steel

1.125 in length x 0.169 in x 0.472 in HD, T20W Torx Pan Head Self-Drilling

ADD DEFINITION TO YOUR DESIGN

Reveal® Recess Trim Length 8 ft	Reveal® Surround Trim Length 8 ft
Outside Corner Trim	Horizontal Trim
Horizontal Trim	Vertical Trim
Vertical Trim	Outside Corner Trim
Drainage Flashing Trim	Inside Corner Trim
Horizontal Edge Trim	J Channel Trim
Vertical F Trim	Drainage Flashing Trim

